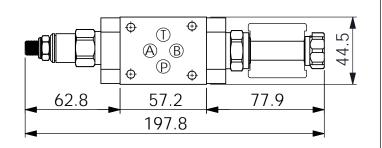
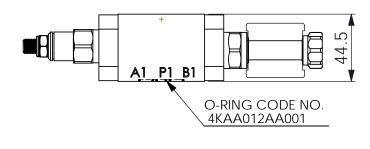


## ISO 03 SANDWICH MANIFOLD

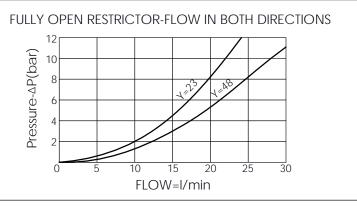






**UNIT:mm** 





| [<br> | )<br>• | T<br>• | A<br>• | B  |
|-------|--------|--------|--------|----|
|       | ②<br>① |        |        |    |
| P     | 1      | T1     | A1     | B1 |

TECHNICAL DATA

Aluminum Body Pressure Rating: 250 bar

Ductile Iron

350 bar

Rated flow:

Body Pressure Rating:

40 l/min

Cartridge Valve:
Refer to NV13A-X-Y-Z
EP08W-X-Y-Z

\* Refer to Winner Cartridge Valves Catalog.

| Aluminum | 0.35 kg(WITHOUT VALVES)<br>0.58 kg(INCLUDE VALVES<br>,WITHOUT COIL) |
|----------|---|
|          |   |

\* If you need the special specification.
Please contact us.

| X    | SELECTION FOR FLOW CONTROL  |  |  |
|------|-----------------------------|--|--|
| 13A2 | CAVITY ONLY (WITHOUT VALVE) |  |  |
| NV48 | NV13A2048L (350bar)         |  |  |
|      |                             |  |  |

| Υ   | SELECTION FOR SOLENOID VALVES (REFER TO EP08W-X-Y-Z)                                      |  |  |
|---|---|--|--|
| 08W2  | CAVITY ONLY(WITHOUT VALVE)  |  |  |
| EP01  | EP08W2A01N05 , 40LPM,350bar<br>(NORMALLY CLOSED,WITHOUT COIL)                             |  |  |
| EP02  | EP08W2A02N05 , 40LPM,350bar<br>(NORMALLY OPEN,WITHOUT COIL)                               |  |  |
| EP01M   | EP08W2A01M05 , 40LPM,350bar(NORMALLY CLOSED WITH KNOB STYLE MANUAL OVERRIDE,WITHOUT COIL) |  |  |
| EP02P   | EP08W2A02P05, 40LPM,350bar(NORMALLY OPEN WITH PUSH STYLE MANUAL OVERRIDE,WITHOUT COIL)    |  |  |
| COIL MUST BE ORDERED SEPARATELY (REFER TO EC-04W-X-Y-Z) |   |  |  |

| Z | BODY MATERIAL          |  |  |
|---|------------------------|--|--|
| Α | HIGH-STRENGTH ALUMINUM |  |  |
|   |                        |  |  |
|   |                        |  |  |
|   |                        |  |  |
|   |                        |  |  |
|   |                        |  |  |
|   |                        |  |  |

Rev.171012 M.FTE.302